

Org. Commun. 11:2 (2018) 116-122

organic communications

Reaction of *O*-methylated flavones with semicarbazide: Serendipitous selective demethylation

BalaMurali Krishna Khandapu[®], Baby Ramana Mutchu[®], Vijaya Durga Thripuram[®], Naresh Polam[®], Rambabu Anandam[®], Ramesh Navudu[®] and Hari Babu Bollikolla[®]*

Departmentof Chemistry, Acharya Nagarjuna University, NNagar-522510, Guntur, AP-India

(Received February 27, 2018; Revised May 02, 2018; Accepted May 04, 2018)

Abstract: An unusual reaction of selective demethylation of 5-*O*-methylated flavones, during the reaction with semicarbazide in glacial acetic acid, is reported. The generality of the method was ascertained for various 5-*O*-methylated flavones. However, the method is unsuitable for chalcones, flavanones, aurones, and acetophenones. Four different flavones including heterocyclic flavone were selectively demethylated and the products were characterized by their spectral data.

Keywords: Flavones; semicarbazide; serendipitous; selective demethylation. © 2018 ACG Publications. All rights reserved.

1. Introduction

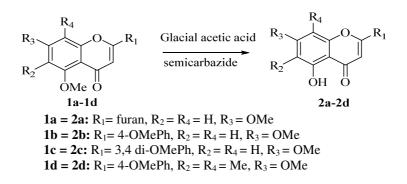
The term flavonoid refers to the compounds having C_6 - C_3 - C_6 units in their basic skeleton. Flavonoids¹⁻⁶ are a group of naturally occurring polyphenols that are widely found in the plant kingdom. Moreover, these are also a large class of plant secondary metabolites derived from the phenylpropanoid pathway. In addition, among the oxygen heterocycles, chalcones and flavonoids occupy a major position.

2. Background

As the demethylation of aryl methyl ethers to the corresponding phenols are very significant reactions in organic synthesis, particularly in natural flavonoids synthesis and still there is a search for an amicable demethylating agent for selectivity. The methods reported for the cleavage of highly stable aryl methyl ethers are use of strong acids or bases such as AlCl₃⁷⁻⁹, BBr₃¹⁰⁻¹¹, CeCl₃¹², methyl magnesium iodide¹³⁻¹⁴, alkaline thiolate¹⁵, L-Selectride¹⁶⁻¹⁷ and pyridinium hydrochloride¹⁸ etc. However, some of these methods have one or more drawbacks such as vigorous reaction conditions, prolonged reaction times, use of exotic reagents, cost of the reagent is high, low reaction yields. In some demethylation procedures preparation of the reagent is also intricate. Moreover, in the most of reported methods for demethylation of aryl methyl ethers, use of large excess amounts of demethylating agents have been generally required and most of the reagents showed mixture of

^{*} Corresponding author: E-Mail: <u>dr.b.haribabu@gmail.com</u>

demethylated products for example demethylation of 7-hydroxy-3,5,8-trimethoxyflavones and their acetates with anhydrous aluminum halides in acetonitrile or ether¹⁹ was apparently influenced by both solvents and afforded 5,7-dihydroxy-3,8-dimethoxyflavones in acetonitrile and 3,7-di-hydroxy-5,8-dimethoxyflavones in ether as main products. Aluminium chloride in nitrobenzene and hydrobromic acid which are satisfactory in simpler cases are not suitable for more complex flavanones because they can demethylate other positions also. Further, hydrobromic acid can bring about ring isomeric change. Aqueous hydrochloric acid, which has been used in the case of furanochromones and isoflavones, has not been successful in the partial demethylation of flavanones. Basing on the literature review, the unexpected result provided a highly desirable, cost effective and efficient procedure for selective demethylation of flavones at C5 position as shown in below Scheme 1.



Scheme 1. Demethylation of various methylflavones

3. Experimental

General: All the reactions were carried out in oven dried glassware (120 °C) under atmosphere of nitrogen. Chemicals and solvents are laboratory grade (Merck) and are used as such. All the reactions were monitored by thin layer chromatography (TLC) on percolated plates (silicagel 60 F₂₅₄) which was purchased from Merck. All the yields refer to isolated products. Proton NMR spectra were recorded on Bruker AMX 400 MHz Spectrometer by the use of deuterated dimethylsulfoxide (DMSO- d_6) as solvent and tetramethylsilane (TMS) as internal standard. Proton NMR chemical shifts were referenced to residual protonated solvents (δ 2.5 ppm for DMSO- d_6) and moisture in DMSO- d_6 (δ 3.3 ppm for moisture in DMSO- d_6). Carbon-13 NMR spectra were obtained on a Bruker AMX 100 MHz NMR Spectrometer by the use of DMSO as solvent and TMS as internal standard.

General Procedure for the Synthesis of Demethylated Flavones: 2-Furan-2-yl-5-hydroxy-7methoxychromen-4-one (2a): A solution of 2-Furan-2-yl-5,7-dimethoxychromen-4-one (1a) (250 mg, 0.96 mmol) and semicarbazide (73 mg, 0.96 mmol) in glacial acetic acid (5 mL) was stirred for about 24 hrs at reflux temperatures and the progress of the reaction was monitored by TLC. After completion of the reaction, reaction mixture was poured into ice cold water (50 mL) and then extracted with ethyl acetate (2x25 mL). After evaporation of the solvent, the residue was subjected to column chromatography and the product (2a)²⁰ was obtained with ethylacetate/ hexane solvent system (20:80).

2-*Furan*-2-*y*l-5-*hydroxy*-7-*methoxychromen*-4-*one* (**2***a*): Yield 142 mg, 60%.MP: 153-155 °C.¹H NMR (400 MHz, DMSO-*d*6): δ 12.84 (s, 1H), 8.12 (s, 1H), 7.48 (d, *J* = 7.1 Hz, 1H), 6.87 (d, *J* = 7.1 Hz, 1H), 6.70 (d, *J* = 7.1 Hz, 1H), 6.42 (d, *J* = 7.1 Hz, 1H), 3.90 (s, 3H).¹³C NMR (100 MHz, DMSO-*d*6): δ 181.2, 165.3, 161.2, 156.8, 155.3, 147.4, 144.9, 114.6, 113.1, 104.8, 102.9, 98.1, 92.6, 56.06. MS: *m*/z 259 [M+1]⁺ mass-258. M.F.Anal. Calcd forC₁₄H₁₀O₅ C, 65.12, H, 3.90%; Found: C, 65.15, H, 3.92%.

5-*Hydroxy*-7-*methoxy*-2-(4-*methoxyphenyl*)-chromen-4-one (**2b**) ^{21,22}:Yield 143 mg, 60%.MP: 143-145 °C. ¹H NMR (400 MHz, DMSO-*d6*): δ 12.9 (s, 1H), 8.03 (d, J = 8.04 Hz, 2H), 7.09 (d, J = 8.04 Hz, 2H), 6.9 (s, 1H), 6.76 (s, 1H), 6.36 (s, 1H), 3.82 (s, 6H); ¹³C NMR (100 MHz, DMSO-*d6*): δ 181.9,

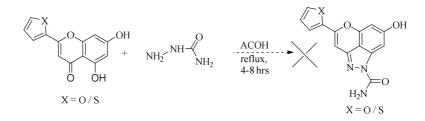
171.9, 165.1, 163.6, 162.4, 161.1, 157.2, 128.3, 122.6, 114.5, 104.7,103.6, 97.9, 92.6, 56.0. MS: *m*/z 299 [M+1]⁺ mass-298. M.F. C₁₇H₁₄O₅. Calculated C, 68.45, H, 4.73%; Found: C, 68.50, H, 4.71%.

2-(3,4-dimethoxyphenyl)-5-hydroxy-7-methoxy-chromene-4-one (**2c**)^{23,24}:Yield: 155 mg, 65%.MP: 143-145 °C. ¹H NMR (400 MHz, DMSO-*d*6): δ 12.89 (s, 1H), 7.64 (d, J = 8.0 Hz, 1H), 7.52 (s, 1H), 7.08 (d, J = 8.0 Hz, 1H), 6.95 (s, 1H), 6.72 (s, 1H), 6.32 (s, 1H), 3.87 (s, 3H), 3.86 (s, 3H), 3.85 (s, 3H). ¹³C NMR (100 MHz, DMSO-*d*6): δ 181.8, 165.1, 163.5, 161.1, 157.1, 152.2, 149.0, 122.7, 120.0, 111.6, 109.4, 104.6, 103.9, 97.9, 92.6, 55.9, 55.8, 55.7. MS: *m*/z 329 [M+1]⁺ Mass-328. M.F. C₁₈H₁₆O₆. Calculated C, 65.85, H, 4.91%; Found: C, 65.87, H, 4.95%.

5-*Hydroxy*-7-*methoxy*-2-(4-*methoxyphenyl*)-6,8-*dimethylchromen*-4-*one* (**2d**)^{25,26}: Yield: 151 mg, 63%. M.P. 149-151 °C. ¹H NMR(400 MHz, DMSO-*d*6): δ 13.04 (s, 1H), 8.08 (d, J = 8.8 Hz, 2H), 7.18-7.09 (m, 2H), 6.99 (s, 1H), 3.87 (s, 3H), 3.77 (s, 3H), 2.35 (s, 3H), 2.11 (s, 3H). ¹³C NMR (100 MHz, DMSO-*d*6): δ 182.69, 163.6, 162.4, 162.2, 156.3, 152.3, 128.3, 122.9, 114.7, 113.1, 108.7, 106.6, 103.5, 60.3, 55.67, 8.3, 8.0. MS: *m*/z 327 [M+1]⁺ mass-326. M.F. C₁₉H₁₈O₅. Calculated C, 69.93, H, 5.56%; Found: C, 69.96, H, 5.53%.

4. Present Study

The present study is a part of our research project mainly aimed to condense some heterocyclic flavones with semicarbazide to produce some fused heterocyclic systems as shown in Scheme 2. The reaction is initiated with equimoles of flavone and semicarbazide in glacial acetic acid at reflux temperatures. The reaction seems to be proceeded as monitered by TLC, and after completion of the staring material the product was isolated. A close look at the spectral data of the final product showed the absence of expected compound but the data confirmed a serendipitous selective monodemethylated flavone which is highly enviable.



Scheme 2. Condensation of heterocyclic flavones with semicarbazide.

So, in the communication, we wish to report the efficient selective demethylation of some natural flavonoid related methyl flovones using semicarbazide-glacial acetic acid system. As mentioned above the expected condensed product of 5,7-*O*-dimethylfurfural flavone (**1a**) (1 mmol) with semicarbazide (1 mmol), in glacial acetic acid (5 mL) was a heterocyclic compound. After purification of the product the compound was characterized by spectral analysis such as ¹H 118118NMR, ¹³C NMR and mass. The careful analysis of these spectra; ¹H NMR spectra showed the broad singlet at 12.9 ppm responsible for the chelated hydroxyl group formed by the demethylation of 5-*O*-methyl group. ¹³C NMR and mass spectral data also reveals the demethylated product. It clearly showed the demethylated product *i.e* 5-*O*-demethylated flavone (**2a**) is formed (Scheme 1) instead of expected condensed product (Scheme 2). Further, in order to test the generality of the reaction the same reaction was repeated for three more different flavones (**1b-1d**) and found similar trend in the formation 5-*O*-demethylated products (**2a-2d**).

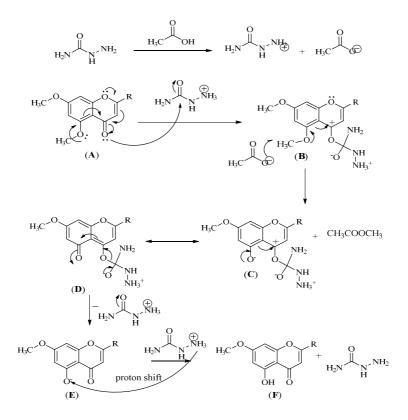
Substrate (1a-1j)	Product (2a-2j)	Semicarbazide	
× • • •		Time	Yield
MeO OMe O (1a)	Meo OH O (2a)	24 h	60
(1a) MeO MeO (1b)	MeO	24 h	60
		24 h	65
	(2c) Meo	24 h	63
	∪ _H ∪ (2d) No reaction	>24h	
(1e) MeO MeO MeO MeO MeO MeO MeO MeO	No reaction	>24h	
	No reaction	>24h	
MeO MeO MeO MeO	No reaction	>24h	
$Me^{OMe} \qquad (1h)$	No reaction	>24h	
(1i) H ₃ CO CH ₃	No reaction	>24h	
ОСН ₃ (1j)	No reaction	>24h	
осн ₃ (1 k)			

Table 1. Results of the reaction of the reagent semicarbazide-acetic acid system with various 5-O-methylated flavones, flavanones, aurones, chalcones, acetophenones.

Moreover, to establish the demethylation mechanism (Scheme 3) the reagent semicarbazideacetic acid system is tested with various *O*-methylated chalcones, flavanones, flavanones, aurones and acetophenones. Among the tested compounds only flavones yielded selective 5-*O*-demethylated products with 60-65% yields about 24 hrs at reflux temperatures (Table-1). Chalcones, flavanones, aurones and acetophenones were not produced any demethylated product even maintained for longer hours (**1e-1k**). Moreover, the authors also tried the above reaction of flavone with different reagents such as urea, thiourea, thiosemicarbazide and guanidine in presence of glacial acetic acid at reflux temperature, but, these reagents were not found suitable for demethylated product.

Based on the above results we tried to optimize the conditions by screening the selectivity of semicarbazide-acetic acid system with different equivalence ratio of semicarbazide-methylated

flavone (1.0/1.0, 2.0/1.0, and 2.5/1.0) at reflux temperatures in acetic acid. Analyzing the results obtained clearly indicated that only 5-*O*-demethylated product was obtained even maintained for longer time for about 48 hrs. Thus the semicarbazide-acetic acid was the suitable system for the synthesis of selective 5-*O*-demethylated flavones. A tentative mechanistic scheme for the conversion of flavones to 5-*O*-demethylated flavones is as follows (Scheme 3).



Scheme 3. Schematic representation of formation of product

In the mechanism acetic acid proton may attach at semicarbazide NH_2 to form semicarbazide aceticacid complex. The oxygen of the carbonyl carbon of flavone (**A**) react with carbonyl carbon of the semicarbazide to form a intermediate (**B**) having positive charge at 4th position of flavone. Later, for neutralization of the positive charge on 4th position, the electrons may tend to donate from adjacent aromatic ring as shown in scheme and consequently the methyl and oxygen bond weakens to be attacked by the acetate ion on methoxy group and absorb the methyl group and forms the oxide anion 'C' and involve in resonance form 'D'. Finally the proton migrates from semicarbazonim ion to oxy anion of flavone (**E**) to afford 5-hydroxy flavone (**F**) as final product.

In this mechanism the double bond of the flavone plays very crucial role. It always push the polarizability of the carbonyl function of the flavone due to the +M effect of the oxygen of pyron ring and tendence to react with the another carbocation (of semicarbazide) to lead demethylation.

In case of flavanones there is no double bond in pyrone ring, so the polarizability of the ketone does not activated and therefore because of the weak polarizability it does not react with carbonyl carbon of semicarbazide. In a similar reason, the reaction does not take place in flavones and acetophenones of similar kind. In case of aurones and chalcones the -M effect dominates and the carbonyl carbon is not activated as the +M effect to give further reaction.

5. Conclusion

In summary, we have reported a novel and more easiest selective demethylation method for flavones by using semicarbazide, in glacial acetic acid at reflux temperatures for 24 hrs. The developed method was ecofriendly and specific for the 5-*O*-demethylation. The yields of the reactions

are 60-65 %. Further, the method has broad scope for various 5-O-methylated heterocyclic and other flavones.

Acknowledgements

The authors are highly thankful to CSIR, New Delhi for financial assistance (F.No.: 02(198)/EMR-II dt. 17.11.2014) and to Acharya Nagarjuna University for constant encouragement.

Supporting Information

Supportinginformationaccompaniesthispaper on http://www.acgpubs.org/OC

ORCID

Bala Murali Krishna: <u>0000-0002-1116-1980</u> Naresh: <u>0000-0002-4014-0855</u> Hari Babu: <u>0000-0003-1308-391X</u>

References

- [1] Bianco. A.; Cavarischia, C.; Farina, A.; Guiso, M.; Marra, C. A new synthesis of flavonoids *via* Heck reaction. *Tetrahedron Lett.* **2003**,*44*(*51*), 9107-9109.
- [2] Falcone Ferreyra, ML.; Rius, SP.; Casati, P. Flavonoids: biosynthesis, biological functions, and biotechnological applications. *Front. Plant Sci.* **2012**, Article 222, *3*, 1-15.
- [3] Kumar, S.; Pandey, AK. Chemistry and Biological Activities of Flavonoids: An Overview. *Sci. World J.* **2013**, *2013*, Article ID 162750, 1-16.
- [4] Al-Sayed, E.; Tolba, M.F.; Karonen, M. Galeotti. Antioxidant and hepatoprotective activities of flavonoids from *Bauhinia hookeri*. *Rec.Nat.Prod.* **2016**, *10*(6), 812-817.
- [5] Ververidis, F.; Trantas, E.; Douglas, C.; Vollmer, G.; Kretzschmar, G.; Panopoulos, N. Biotechnology of flavonoids and other phenylpropanoid-derived natural products. Part II: Reconstruction of multienzyme pathways in plants and microbes. *Biotechnol. J.* **2007**, *2(10)*, 1214-1234.
- [6] Serafini, M.; Bugianesi, R.; Maiani, G.; Valtuena, S.; De Santis, S.; Crozier, A. Plasma antioxidants from chocolate. *Nature* **2003**,*424*(6952), 1013.
- [7] Demyttenaere, J.; Van Syngel K.; Markusse, AP.; Vervisch, S.; Debenedetti, S.; De Kimpe, N. Synthesis of 6-methoxy-4*H*-1-benzopyran-7-ol, a character donating component of the fragrance of Wisteria sinensis. *Tetrahedron* **2002**,*58*(*11*), 2163-2166.
- [8] LearmonthD, A.; AlvesP, C. Improved method for demethylation of nitro-catechol methyl ethers. *Syn. Comm.* **2002**,*32*(*4*), 641-649.
- [9] Mateeva, NN.; KodeR, N.; ReddaK, K. Synthesis of novel flavonoid derivatives as potential HIV-Integrase inhibitors. J. Hete. Chem. 2002, 39(6), 1251-1258.
- [10] Miller, J M.; So, K H.; Clark, J H. Fluoride ion promoted synthesis of alkyl phenyl ethers. *Can. J. Chem.* **1979**, *57*(*14*), 1887-1889.
- [11] McOmie, J F W.; Watts, M L.; West, D E. Demethylation of aryl methyl ethers by boron tribromide. *Tetrahedron* **1968**, *24*(*5*), 2289-2292.
- [12] Yadav, J S.; Reddy, B S.; Madan, C.; Hashim, S R. A mild and chemoselectivedealkylation of alkyl aryl ethers by cerium(III) chloride-NaI. *Chem. Lett.* **2000**, *29*(7), 738-739.
- [13] Mechoulam, R.; Gaoni, Y. A Total Synthesis of dl-Δ¹-Tetrahydrocannabinol, the Active Constituent of Hashish. J. Am. Chem. Soc. 1965,87(14), 3273-3275.
- [14] Lee, K. S.; Kim, K. D. A Convenient and Efficient Method for Demethylation of Aryl Methyl Ethers with Magnesium Iodide in Ionic Liquid. *Bull. Korean Chemi. Soc.* **2010**, *31*(*12*), 3842-3843.
- [15] Dodge, J A.; Stocksdale, M G.; Fahey, K J.; Jones, C D. Regioselectivity in the Alkaline ThiolateDeprotection of Aryl Methyl Ethers. J. Org. Chem. 1995, 60(3), 739-741.
- [16] Majetich, G.; Zhang, Y.; Wheless, K. Hydride-promoted demethylation of methyl phenyl ethers. *Tetrahedron lett.* **1994**, *35*(47), 8727-8730.
- [17] Coop, A.; Janetka, J W.; Lewis, J W.; Rice, K C. L-Selectride as a General Reagent for the O-Demethylation and N-Decarbomethoxylation of Opium Alkaloids and Derivatives. J. Org. Chem. 1998, 63(13), 4392-4396.
- [18] Babu, A V.; Rambabu, A.; Giriprasad, P V.; Rao, R.S. C.; Babu, B H. Synthesis of (±)-Pisonivanone and Other Analogs as Potent Antituberculosis Agents. J. Chem. 2013, 2013, 1-9. Article ID.961201.

- [19] Horie, T.; Tsukayama, M.; Kawamura, Y.; Seno, M. Studies of the selective *O*-alkylation and dealkylation of flavonoids. 10. Selective demethylation of 7-hydroxy-3,5,8-trimethoxyflavones with anhydrous aluminum halide in acetonitrile or ether. *J. Org. Chem.* **1987**, *52*(*21*), 4702-4709.
- [20] Teoule, R.; Grenier, G.; Pacheco, H.; Chopin, J. Improved synthesis of flavones involving thermal condensation under reduced pressure. *Bull. Soc Chim. Fr.* **1961**, *3*, 546-549.
- [21] Yan, L.; Liu, H.; Wang, Q.; Wang, G. Synthesis and antiproliferative activity of novel aminoalkylated flavones. *Chem. Het Comp.* (New York, NY, United States) 2017, 53(8), 871-875.
- [22] Mukhamatkhanova, R. F.; Bobakulov, Kh. M.; Sham'yanov, I. D.; Abdullaev, N. D. Flavonoids of Artemisia tenuisecta. *Chem. Nat. Comp.* 2017, 53(4), 750-751.
- [23] Polatoglu, K.; Yucel, Y Y.; Nalbantsoy, A.; Yalcin, H T.; Goren, N. Cytotoxic, antimicrobial activities, AChE and BChE inhibitory effects of compounds from Tanacetum chiliophyllum (Fisch. & Mey.) Schultz Bip. var. oligocephalum (D.C.) Sosn. and T. chiliophyllum (Fisch. & Mey.) Schultz Bip. var. monocephalum Grierson. *Phytochem.* 2017, 22, 199-204.
- [24] Li, W.; Li, X.; Liu, M.; Wang, Q. Synthesis and Antiproliferative Activity of Thioxoflavones Mannich Base Derivatives. *Arch. Pharm.* (Weinheim, Germany) **2017**, *350*(7), e1700044.
- [25] Mona, M. M. R.; Ashour, A. M. A.; Abdel-Kader, M. M.; El-Mougy, N. S.; Abdel-Aziz, A. Fungicidal and fungistatic activity of some plant essential oils against Alternaria solani the causal of tomato early blight. *Res. J. Pharm. Biolo. Chem. Sci.* 2016, 7(4), 998-1004.
- [26] Komuraiah, B.; Chinde, Srinivas; Kumar, A. Niranjana; Srinivas, K. V. N. Satya; Venu, Ch; Kumar, J. Kotesh; Sastry, K. P.; Grover, P. Isolation of phytochemicals from anticancer active extracts of Syzygium alternifolium Walp. leaf. *Pharmacognosy J.* 2014, 6(4), 83-85.

A C G publications © 2018 ACG Publications